



The Outdoor Electric Strike Solutions EN Series



EN430 - CAVITY CENTERLINE OFFSET 1"

For new or replacement installations in metal jambs. Use with mortise lock latchbolts with up to 7/8" throw without relocating centerline. Based on 1/8" door gap.

Latch Shim Kit provided for horizontal cavity adjustment.

Designed to work with Schlage L Series, Sargent 7700, 8100, & Yale 8700



EN435 - CAVITY CENTERLINE OFFSET 3/4"

For new or replacement installations in metal jambs. Use with mortise lock latchbolts with up to 7/8" throw without relocating centerline. Based on 1/8" door gap.

Latch Shim Kit provided for horizontal cavity adjustment.

Designed to work with Arrow, Falcon, Sargent 7800, 8200, 9200, Yale 8800

Factory tested by Best[®] to work with the 45H Series.

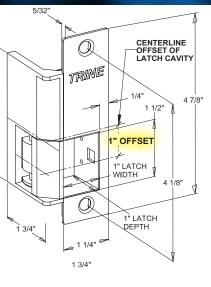


EN800 – GREAT FOR OUTDOOR GATES

For new or replacement installations in wood or metal single door jambs. Use with surface mounted rim exit devices with up to 1" throw. 3/4" thick face plate.

(Not UL 10C Listed)

Works with Rim Panic Exit Devices



5/32

430-32D

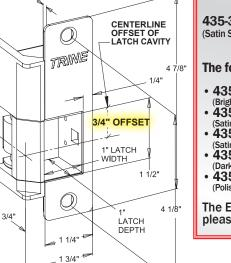
(Satin Stainless Steel – BHMA630)

The following finishes are:

- 430-US3
- (Bright Brass BHMA605) 430-US4
- 430-US4 (Satin Brass – BHMA606)
- 430-US10
- (Satin Bronze BHMA612) 430-US10B
- (Dark Bronze BHMA640) • 430-32

(Polished Stainless – BHMA629)

The EN430 is handed, please specify LH or RH

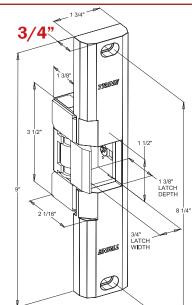


435-32D (Satin Stainless Steel – BHMA630)

The following finishes are:

- 435-US3 (Bright Brass – BHMA605)
- 435-US4 (Satin Brass – BHMA606)
- 435-US10 (Satin Bronze – BHMA612)
- 435-US10B (Dark Bronze – BHMA613)
- 435-32 (Polished Stainless – BHMA629)

The EN435 is handed, please specify LH or RH



- 800-32D (Satin Stainless Steel – BHMA630) The following finishes are:
 - 800-US3
 - (Bright Brass BHMA605) • 800-US4
 - (Satin Brass BHMA606)
 - 800-US10 (Satin Bronze – BHMA612)
- 800-US10B (Dark Bronze – BHMA613)
- 800-32 (Polished Stainless – BHMA629)

www.trineonline.com