# 6200 Series strikes for mortise or cylindrical devices

### Overview

Von Duprin electric strikes are known for their reliability, durability and security. The 6200 Series is designed to withstand abuse. Its heavy-duty stainless steel construction is fully UL1034 and UL10C listed.

6200 Series electric strikes are designed for use with a variety of mortise or cylindrical locksets. It interfaces with the latch mechanism of the exit device. The 6200 Series movable lip (keeper) allows a door to open, even when the latch bolt is extended. This feature, called remote release provides added benefits such as increased convenience and efficiency. The 6200 Series also provides added security and traffic control.

6200 Series electric strikes can be used for retrofit applications or new construction. To assure the proper selection of an electric strike on new applications, lockset compatibility charts are shown below. When using a lockset not listed or when retrofitting a strike to an existing application, please contact Von Duprin Technical Support for application assistance.

### **Features and benefits**

- Non handed design provides greater flexibility
- Strike box is adjustable to compensate for misalignment of the door or frame
- Two piece plug connectors are furnished for ease of installation and for removal during strike servicing
- UL1034 Burglary-Resistant and UL10C Electric Strike for Fire Door
- Six finishes available to suite with existing hardware
- Durable stainless steel construction
- 24 VDC standard with 12 VDC and AC operation optional

#### 6200 Series power requirements

	•				
Models	Voltage	Current	Duty	Amps	Ohms
All	12V	DC	Continuous	0.60	21
All	16V	DC	Continuous	0.40	38
All	24V	DC	Continuous	0.33	83
All	28V	DC	Continuous	0.25	111

Continuous duty = Energized 1 minute or more

## Cylindrical lockset compatibility<sup>1,2,3</sup>

6211, 6211AL, 6211WF, 6212, 6213, 6214, 6215, 6221, 6222, 6223, 6224, 6224AL, 6225 and 6226 Strikes

13mm – 19mm) (10mm – 19mm) 13mm – 19mm)
,
12
13mm – 19mm)
(10mm – 19mm)
(



## Mortise lockset compatibility<sup>1,2,3</sup>

# 6211, 6211AL, 6211WF, 6212, 6213, 6214, 6215, 6221, 6222, 6223, 6224, 6224AL, 6225 and 6226 Strikes

Manufacturer	Model number
Von Duprin	7500
Adams Rite	4510, 4710
Baldwin	6000
Best	24H, 30H
Corbin	9000
Falcon	M2300, M2500, M2600, M3300, M3500, M3600
Precision	Mortise
Russwin	Mortise
Sargent	7700, 8100, 9000
Schlage	L9000, K30, K40, K50, K60
Yale	7030, 7130, 8600, 8700

### Mortise lockset compatibility<sup>1,3</sup>

~	-	ъ	$\sim$
n	/		

Manufacturer	Model number
Von Duprin	7500
Best	30H (not 45H/47H)
Corbin/Russwin	ML2200, 5000, 9000, CR2200 (not 2000)
Falcon	M100, M200, M300, M400, M500, M600
Sargent	7700, 8100 (not 7800/8200)
Schlage	L9000
Yale	8700 (not 8800)

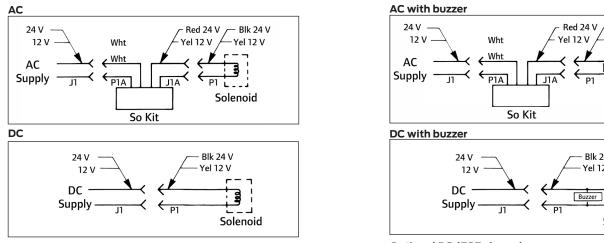
 Von Duprin cannot guarantee compatibility as other manufacturer's designs may change without notice.

 Signalling may not function when using 3/8" (10mm) throw bolt. Deadlocking cannot be guaranteed with all locks.

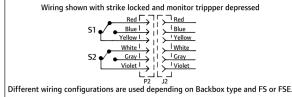
3. When using a lockset not listed or when retrofitting a strike to an existing application, please contact Von Duprin Technical Support for assistance.

# 6200 Series strikes for mortise or cylindrical devices

Wiring



## Optional DS (FSE shown)



/ Blk 24 V

– Yel 12 V

Solenoid

3

Solenoid

Buzzer

P1

Blk 24 V

Yel 12 V

### **Model Specifications**



Model number		6210	6211	6211AL	6211WF	6212
Retrofits model		n/a	VD 3140, FA 712	FA 722	FA 732	VD 3146
Latchbolt throw		<sup>3</sup> / <sub>4</sub> "	3/4"	3/4"	3/4"	3/4"
Face plate length		4 <sup>7</sup> /8"	4 <sup>7</sup> / <sub>8</sub> "	4 <sup>7</sup> /8"	4 <sup>7</sup> /8"	6³/8"
Backbox depth		] <sup>3</sup> /4"	1"/16"	1"/16"	4 <sup>1</sup> / <sub>2</sub> "	<sup>21</sup> / <sub>32</sub> "
	Mortise without deadbolt			•	•	•
Lockset	Mortise with deadbolt 1" throw					
	Cylindrical			•		•
Number of doors	Single	•	•	•		•
	Pair					
Door and frame type	Hollow metal		•			
	Aluminum	•	•	•		
	Wood					
Options	DS or DS-LC (dual monitor switches)					
•	EB (Entry buzzer - fail secure only)		•			
	UL1034		•			
Certifications	ULIOC	3 hour	3 hour	3 hour	3 hour	3 hour
Application notes		1	2		2, 4	3

Note: 16 VDC and 28 VDC solenoid are sold as replacement parts for existing strikes. Please contact customer care for details..

#### Application notes:

- 1 For use with ANSI prep at standard height. Strike pocket inserts are provided to accommodate different manufacturers deadlocking trigger locations.
- 2 For use on new installations with mortise locks without deadbolt or cylindrical locks on single door, hollow metal frame applications. Designed to replace Von Duprin 3140 or Folger Adam 712.
- 3 Fits modified ANSI 115.2 cutout. Designed to replace Von Duprin 3146.
- 4 Wood frame horizontal solenoid location differs from Folger Adam. May require frame preop modification when retrofitting.

# 6200 Series strikes for mortise or cylindrical devices

Model Sp	ecifications						
Model #	· · · · · · · · · · · · · · · · · · ·	6212WF	6213	6214	6215	6216	6221
Retrofits mod	el	n/a	VD 3041, 3042,	FA 310-2 3/4	FA 310-2	FA 310-3-1	VD 3071 / 3072
Latchbolt thro	W	3/4"	3061, 3062 3/4"	3/4"	3/4"	3/4"	3/4"
Face plate len		6³/8"	6"	9"	9"	9"	6"
Backbox dept		4 <sup>1</sup> / <sub>2</sub> "	2 <sup>1</sup> / <sub>2</sub> "	2"	15/8"	2 <sup>7</sup> /8"	4 <sup>3</sup> / <sub>4</sub> "
•	Mortise without deadbolt						
Lockset	Mortise with deadbolt 1" throw						
	Cylindrical						
Ni uma la su	Single	•	•	•		•	
Number of doors	Pair						
	Hollow metal						
Door and			•		•	•	•
frame type	Aluminum		•		•	•	•
	Wood	•		See note 1 belo		•	•
	DS or DS-LC (dual monitor switches)	•	•	•	•	•	
Options	EB (Entry buzzer - fail secure only)	•	•	•	•		•
	28 VDC AC rectifier kit	•	•	•	•	•	•
	16 VDC solenoid	•	•	•	•	•	•
Certifications	UL1034	•	•	•	•	•	•
certifications	UL10C	3 hour	3 hour	3 hour	3 hour	3 hour	3 hour*
Application no	otes		1	1	1	2	3
Model #		6222	6223	6224	6224AL	6225	6226
Retrofits mod	el	FA 310-23/4 OB	VD 3091 / 3092	FA 310-23/4	FA 310-2RF	FA 310-2 OB	FA 310-2
Latchbolt thro	w	3/4 <sup>11</sup>	3/4 <sup>III</sup>	3/4 <sup>11</sup>	<sup>3</sup> /4 <sup>11</sup>	3/4 <sup>11</sup>	3/4 <sup>11</sup>
Face plate len		9"	6"	9"	9"	9"	9"
Backbox dept		2"	4 <sup>1</sup> / <sub>2</sub> "	2"	15/8"	1 <sup>5</sup> /8"	15/8"
	Mortise without deadbolt	•	•	•	•	•	•
Lockset	Mortise with deadbolt 1" throw						
	Cylindrical	•	•	•	•	•	•
Number	Single						
of doors	Pair	•	•	•	•		•
	Hollow metal	•	•	•		•	•
Door and frame type	Aluminum		•		•		•
nume type	Wood						
	DS or DS-LC (dual monitor switches)						
Options	EB (Entry buzzer - fail secure only)	•	•	•	•		•
	28 VDC AC rectifier kit						
	16 VDC solenoid			•			•
Certifications	UL1034						

Application notes \* When pair door has inactive leaf.

1 Includes wood frame for retrofit applications.

2 Deadbolt must be manually operated.

UL10C

3 Open back electric strike for use on 1<sup>3</sup>/<sub>4</sub>" (44 mm) thick double door applications. 4<sup>3</sup>/<sub>4</sub>" (120 mm) minimum stile required. For a concealed vertical rod and mortise device combination, specify "A" backbox.

3 hour\*

4

3 hour\*

5

- 4 Open back electric strike for use on 1<sup>3</sup>/<sub>4</sub>" (44 mm) thick double door applications.
- 5 Closed back electric strike for use on 1<sup>3</sup>/<sub>4</sub>" (44 mm) thick double door applications. 4<sup>3</sup>/<sub>4</sub>" (120 mm) minimum stile required. For a concealed vertical rod and mortise device combination specify "A" backbox.
- 6 Closed back electric strike for use on 1<sup>3</sup>/<sub>4</sub>" (44 mm) or 2<sup>1</sup>/<sub>4</sub>" (57 mm) thick double door applications.
- 7 Closed back electric strike for use on 1  $^3/_4$  " (44 mm) or 2  $^1/_4$  " (57 mm) thick aluminum double door applications.

3 hour\*

8

3 hour\*

9

8 Open back electric strike for use on

3 hour\*

7

3 hour\*

б

1<sup>3</sup>/<sub>4</sub>" (44 mm) thick double door applications.
9 Closed back electric strike for use on 1<sup>3</sup>/<sub>4</sub>" (44 mm) or 2<sup>1</sup>/<sub>4</sub>" (57 mm) thick double door applications.

# 6200 Series strikes dimensions

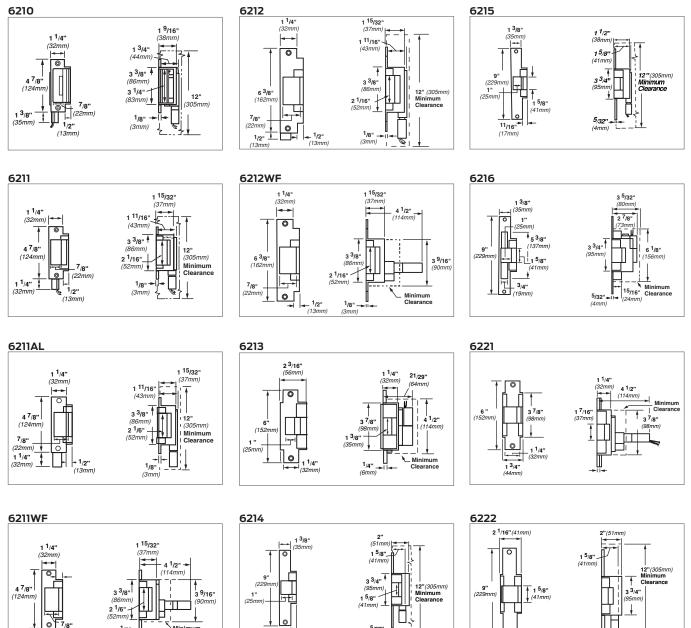
## Dimensions

7/8

(22mm)

1/8" \_ (3mm)

Minimum Clearance



5/32" (4mm)

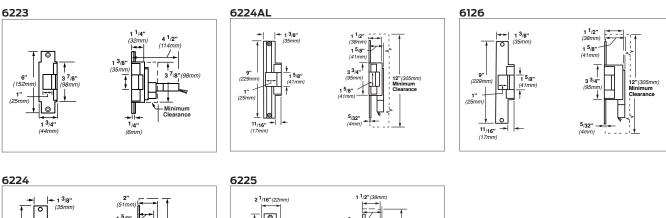
0

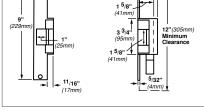
11/16" (17mm)

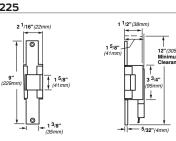
1 <sup>3</sup>/8" (35mm)

# 6200 Series strikes dimensions

### Dimensions







## **Ordering information**



### Selections correspond with the numbers above

1	Model
6210	See chart on page 13 to make the proper selection
6211	See chart on page 13 to make the proper selection
6211AL	See chart on page 13 to make the proper selection
6211WF	See chart on page 13 to make the
6212	proper selection See chart on page 13 to make the proper selection
6212WF	See chart on page 14 to make the proper selection
6213	See chart on page 14 to make the
6214	proper selection See chart on page 14 to make the proper selection
6215	See chart on page 14 to make the proper selection
6216	See chart on page 14 to make the
6221	proper selection See chart on page 14 to make the
6222	proper selection See chart on page 14 to make the
6223	proper selection See chart on page 14 to make the
6224	proper selection See chart on page 14 to make the
6224AL	proper selection See chart on page 14 to make the
6225	proper selection See chart on page 14 to make the
6226	proper selection See chart on page 14 to make the proper selection

2	Power failure mode
FSE FS	Fail-secure. Requires power to be applied to unlock the strike lip. On loss of power, the strike lip is locked. <b>Fire-rated.</b> Fail-safe. Requires power to be applied to lock the strike lip. On loss
	of power, the strike lip is unlocked. <b>Non-fire-rated.</b>
3	Dual switch (optional)
DS	Monitors latch bolt and lock status. DS switches rated at 24 VDC 50 milliampere - 2 amps.
DS-LC	Optional for computer monitoring. Monitors latch bolt & lock status. DS-LS switches rated 24 VDC 50 milliampere or less.
4	Voltage (VDC)
24 12 If AC pov	Low voltage DC power Low voltage DC power ver is required, specify rectifier kit below
5	Rectifier kit (optional)
SO12 S024	Converts 12 VAC voltage to 12 VDC to operate the solenoid Converts 24 VAC voltage to 24 VDC to operate the solenoid

6	Finish US number/Von Duprin number
US3	Plated polished brass on stainless steel
US4	Plated dull brass on stainless steel
US10	Plated dull bronze on stainless steel
US10B	Plated dark bronze on stainless steel
US32	Stainless steel, polished
US32D	Stainless steel, satin
7	Buzzer (optional)
EB	Entry Buzzer. Only available if Fail-Secure (FSE) is specified.
8	Allegion Connect
CON 6 in. wire e	Allegion Connect connector extension harness available