

Auxiliary Locks Cabinet Locks, Deadlocks, Padlocks











Table of Contents



Contents

Yale Commercial Solutions	3
Finishes	4
How to Order	5
D Series Cylindrical Deadbolts	6-11
Mortise Deadlocks	12-13
Padlocks	14-18
Auxiliary Rim Locks/Components	19-25
Cabinet Locks	
Special Purpose Locks	27
Electrical Switch Cylinders	
YSSL10 Auxiliary Latch	

Auxiliary Locks



Yale provides a wide range of auxiliary and special purpose locks designed to fit a variety of demanding applications. Product offerings include high quality latchlocks, deadlocks, deadbolts and rim locks with both standard and alternative rim cylinders. Cabinet locks, special purpose locks and padlocks are also available, completing a collection of dependable products specifically engineered to provide strong security and key control.

Whether your requirements are for a basic or more sophisticated security system, Yale Works for YouSM.

Products



Finishes



ANSI/BHMA Code Finish Description							
605 Bright Brass, Clear Coated	606 Satin Brass, Clear Coated	611 Bright Bronze, Clear Coated	612 Satin Bronze, Clear Coated				
613E Dark Oxidized Satin Bronze - equivalent	618 Bright Nickel Plated, Clear Coated	619 Satin Nickel Plated, Clear Coated	625 Bright Chrome Plated				
626* Satin Chrome Plated	629 Bright Stainless Steel	630* Satin Stainless Steel	BSP Black Suede Powder Coat				
693 Black Painted							

613 and 722 finishes available as Special Product Requests only. Please contact Customer Service for more information.

MicroShield coating may vary finish color from architectural standards. MicroShield is not intended as a substitute for traditional infection control programs such as hand hygiene or use of disinfectants. Coated products must still be cleaned to ensure the surfaces will be free of destructive microbes. Yale makes no representations or warranties, express or implied, as to the efficacy of MicroShield.

The Agion antimicrobial is not intended as a substitute for good hygiene. Coated products must still be cleaned to ensure the surfaces will be free of destructive microbes. ASSA ABLOY makes no representations or warranties, express or implied, as to the efficacy of the Agion antimicrobial. A copy of the Agion warranty is available upon request. Agion is a registered trademark of Agion Technologies, Inc., Wakefield, MA, USA.

^{*}Finish available with MicroShield* antimicrobial coating. Add YMS suffix to order MicroShield antimicrobial coating.

How to Order



The following is an example order string for reference when placing your order. The item you order may or may not require use of all indicated segments. Please refer to the relevant product page(s) to include all necessary information that will allow us to properly fill your order.

Oty.	Model #	Finish	Hand	Strike	Cylinder	Door Thickness	Highest Keying Level	Other*
100	351	612	RH	30S	2153	1-3/4"	MK	1AA

^{*}Specific keying, 7-pin cylinder, spacer plate, special cylinder rings, etc.

How To Order D Series Deadbolts

Deadbolt Model Number Description:						
D	X	Х	Х			
Model Number	Grade	Function	Backset "1" = 2-3/8" "2" = 2-3/4"			

Function	Hand	Cylinder	Door Thickness	Finish	Keying
D212	RH	1807	1-3/4"	626	KR

How to Order D Series Deadbolts with Indicators

Function	Hand**	Cylinder	Door Thickness	Finish	Option
D212	RH	1807	1-3/4"	626	V01
D292	RH	N/A	1-3/4"	626	V21F

^{**}Specify handing. Units are handed and field reversible.

D Series Cylindrical Deadbolts



Yale® D Series deadbolts are the ideal choice for a wide variety of commercial applications where consistent quality, ease of use and installation are required.



Technical Information

ANSI/BHMA	D100: Certified ANSI/BHMA A156.36 Grade 1. D200: Certified ANSI/BHMA A156.36 Grade 2.
Fire Listings	D series deadbolts, when used in conjunction with the primary latching device, are UL - cUL listed for use with Classified steel covered composite or hollow metal doors rated up to and including 3 hours; wood and plastic covered composite doors rated up to and including 1-1/2 hours; and wood core doors rated for 20 minutes. Note: Any retrofit or other field modification to a fire rated opening can potentially impact the fire rating of the opening, and Yale Locks & Hardware makes no representations or warranties concerning what such impact may be in any specific situation. When retrofitting any portion of an existing fire rated opening, or specifying and installing a new fire-rated opening, please consult with a code specialist or local code official (Authority Having Jurisdiction) to ensure compliance with all applicable codes and ratings.
Deadbolt	1" (25mm) throw, solid steel deadbolt with hardened, free spinning, steel pin insert.
Fronts	$2-1/4"\times1" \ (57mm\times25mm) \ front. \ 1-1/8" \ (29mm) \ latch \ front \ filler \ supplied \ standard \ with \ each \ D \ series \ deadbolt.$
Strikes	$2-3/4"\times 1-1/8" \ (70mm\times 29mm) \ metal\ and\ wood\ door\ strikes\ with\ strike\ reinforcement\ supplied\ standard.$
Handing	Functions are non-handed and easily field reversible.
Backset	2-3/4" (70mm) or 2-3/8" (60mm) backset.
Door Thickness	Standard for 1-3/8" (35mm) to 1-3/4" (44mm) thick doors.
Installation	Can be installed on doors prepared to ANSI/BHMA A156.115 specifications using a simple bored-hole installation for square or beveled doors, opening in or out.
Finishes	605, 606, 612, 613E, 619, 625, 626, BSP. See page 4 for more information. Cylinders provided in 626, 606 or BSP finish only.
Warranty	1 year mechanical

Concealed Interior Screws

Grade 1 SFIC by thumbturn deadbolts are available with concealed interior screws. This provides facility managers control for deadbolt installation and removal as the control key is required to access and remove the mounting screws through the core prep. These functions are ideal for use in multifamily housing applications which include apartments, dormitories and military housing. Specify functions B-D171/72 or B-D181/82.

No visible interior screws









Indicators











Status indicators can be used in a variety of applications and are most commonly used to identify occupancy status of a room.

- Restrooms
- Quiet rooms
- Nursing mother's rooms

Status indicators are available on D200 Series Grade 2 deadbolts. Thumbturn indicators can be provided as an option for the D211 or D212 functions and indicators are provided as standard on both sides of the door for the D291 and D292 functions. Indicator option codes must be specified when ordering.

Indicator option codes are designed to convey wording and color in one simple code.

Features:

- Multiple indicator windows
- Large indicator windows
- Color, wording and symbols
- Options for wording/color
- Oversized thumbturn
- Patent pending thumbturn indicator
- Handed and field reversible

Note: Oversized thumbturn standard on indicator functions only at this time. Other functions available by special application. Contact customer service for more details.

Indicator Option Codes

Single Indicator (Available for D211 or D212)					
Option Code	Outside Wording	Inside Wording	Color		
V01	No Indicator	Unlocked/Locked	Green/Red		
V01F	No Indicator	Ouvert/Fermé	Green/Red		
V04	No Indicator	Unlocked/Locked	White/Red		
	Double Indicator (Available for D291 or D29	92)		
Option Code	Outside Wording	Inside Wording	Color		
V21*	Vacant/Occupied	Unlocked/Locked	Green/Red		
V21F	Libre/Occupée	Ouvert/Fermé	Green/Red		
V54	Vacant/Occupied	Unlocked/Locked	White/Red		

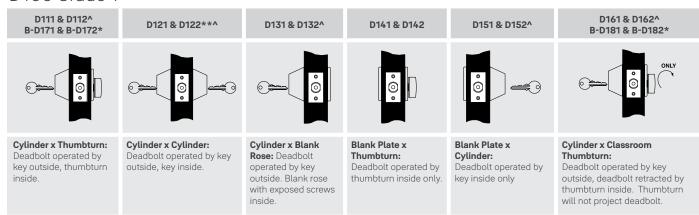
^{*} V21 provided standard for D291/D292 unless otherwise specified

UNLOCKED	LOCKED	VACANT	OCCUPIED
OVERT OVERT	FERMÉ FERMÉ	LIBRE	OCCUPÉE
UNLOCKED	LOCKED	VACANT	OCCUPIED

D Series Cylindrical Deadbolts



D100 Grade 1



D200 Grade 2

D211 & D212^	D221 & D222**^	D231 & D232^	D241 & D242	D251 & D252^	D261 & D262^	D291 & D292
	0				ONLY ONLY	
Cylinder x Thumbturn: Deadbolt operated by key outside, thumbturn inside. Optional indicator available for thumbturn, see page 7.	Cylinder x Cylinder: Deadbolt operated by key outside, key inside.	Cylinder x Blank Rose: Deadbolt operated by key outside. Blank rose with exposed screws inside.	Blank Plate x Thumbturn: Deadbolt operated by thumbturn inside only.	Blank Plate x Cylinder: Deadbolt operated by key inside only	Cylinder x Classroom Thumbturn: Deadbolt operated by key outside, deadbolt retracted by thumbturn inside. Thumbturn will not project deadbolt.	Indicator x Thumbturn Deadbolt operated by thumbturn inside, emergency override key outside. Indicator standard for both sides of door, specify indicator option code. See page 7.

[^]SFIC or LFIC available, see page 9 for how to order.

Model Numbers

Model Nombers				
Model N	lumbers	ANSI	Function Description	Backset
D100	D200	(Grade 1 / Grade 2)	Function Description	Dackset
D111 or B-D171	D211	E0151 / E0152	Cylinder x Thumbturn	2-3/8"
D112 or B-D172	D212	EU 131 / EU 132	Cytilidel x momotom	2-3/4"
D121	D221	E0141 / E0142	Odindany Odindan	2-3/8"
D122	D222	EU141/EU142	Cylinder x Cylinder	2-3/4"
D131	D231	E0161 / E0162	Cylinder x Blank Rose	2-3/8"
D132	D232	E0101/E0102	Cyllinder x blank Rose	2-3/4"
D141	D241	F01111 / F01110	Diami, Diata o Thomashtona	2-3/8"
D142	D242	E01111 / E01112	Blank Plate x Thumbturn	2-3/4"
D151	D251	E0101 / E0102	Dlank Dlata v Culinday	2-3/8"
D152	D252	E0101 / E0102	Blank Plate x Cylinder	2-3/4"
D161 or B-D181	D261	E0171 / E0172	Cylinder x Classroom	2-3/8"
D162 or B-D182	D262	EU1/1/EU1/2	Thumbturn	2-3/4"
N/A	D291	NA / E01112	Indicator x Thumbturn	2-3/8"
N/A	D292	NA/EUIIIZ	muicator x mumotum	2-3/4"

^{*}Concealed interior screws. Available SFIC only.

^{**}SFIC version features concealed interior screws.

D Series Cylinders/Keying



Fixed Core

Illustration	Туре	Model Number	Number of Pins
	Cylinder for use with DX11, DX12, DX31, DX32, DX51, DX52, DX61, DX62. Includes breakoff tailpiece.	1807	6
	Cylinder for use with DX21, DX22. Includes optional tailpiece for 1-3/8" thick doors.	1808	6

Note: For 'X' in model number, use '1' for D100 Series and '2' for D200 Series.

Interchangeable Core

Туре	Model Number	Number of Pin
Large Format Interchangeable Core	1210	6
Large Format Interchangeable Core	1220	7
Security Large Format Interchangeable Core	5210	6
Security Large Format Interchangeable Core	5220	7
Yale® KeyMark® Large Format Interchangeable Core	K800	6 or 7 (Specify)
Yale® KeyMark® Small Format Interchangeable Core	K600	6 or 7 (Specify)





K800 Shown

K600 Shown

Note: Large Format IC core available for D100 and D200 Series. Specify deadbolt model number x core model number. i.e. D112 x 1210

Keying:

All cylinders furnished standard 6-pin, keyed random, pinned to Yale .019" specification. Each deadbolt furnished with two nickel silver keys.

Options:

Cylinders available 0-bitted, keyed alike, master keyed or construction master keyed upon request. (Yale* KeyMark* cylinders not available 0-bitted.)

Small Format Interchangeable Core

Cylinder Type	Prefix	Ordering Example
SFIC (Accepts all Small Format Interchangeable Cores) 6- or 7-pin.	В	B-D112 x 626 or B-D212 x 626

D Series Cylinders/Keying



Competitor Keyway Cylinders/Cores

Illustration	Туре	Model Number	Number of Pins
	Best* Keyway Core. Available keyed random, master keyed or uncombinated. Specify keyway A, B, C, D, E, F, G, H, J, K, L or M.	A600	6 or 7 (Specify)
	Schlage* "C" Keyway Cylinder. For use with DX11, DX12, DX31, DX32, DX51, DX52, DX61, DX62. Includes breakoff tailpiece. Available 0-bitted or keyed random.	2807-C	6
	Schlage* "C" Keyway Cylinder. For use with DX21, DX22. Includes optional tailpiece for 1-3/8" thick doors. Available 0-bitted or keyed random.	2808-C	6
	Corbin Russwin "L4" Keyway Cylinder. Available keyed random.	3806 x L4	6
	Corbin "60" Keyway Cylinder. Available keyed random.	3806 x 60	6
	Russwin "D1" Keyway Cylinder. Available keyed random.	3806 x D1	6
	Sargent "LA" Keyway Cylinder. Available keyed random.	3806 x LA	6
	Schlage® "E" Keyway Cylinder. Available keyed random.	3806 x E	6

Note: 3806 cylinders are supplied with applicable tailpieces that are needed operate all D Series functions. These cylinders are not ANSI/BHMA certified.

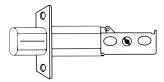
D Series Cylindrical Deadbolts



Deadbolt Assemblies

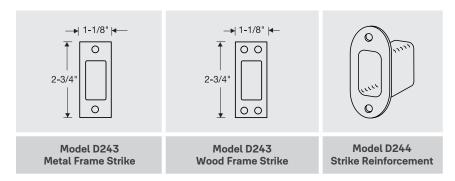
Model No.	Backset	Throw	Front
D34	2-3/4" (70mm)	1" (25mm)	Square 2-1/4" x 1" (57mm x 25mm)
D38	2-3/8" (60mm)	1" (25mm)	Square 2-1/4" x 1" (57mm x 25mm)
D34R	2-3/4" (70mm)	1" (25mm)	Radius 2-1/4" x 1" (57mm x 25mm)
D38R	2-3/8" (60mm)	1" (25mm)	Radius 2-1/4" x 1" (57mm x 25mm)

Note: 1-1/8" (29mm) Front filler supplied standard with all square corner fronts.



Strikes

Each D series deadbolt furnished standard with metal frame strike, wood frame strike and strike reinforcement.



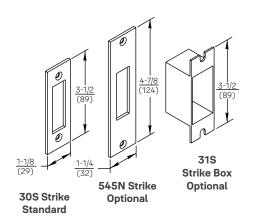
Note: Model D243 is a strike packet which includes both wood and metal frame strikes and corresponding screws.

350 Series Mortise Deadlocks

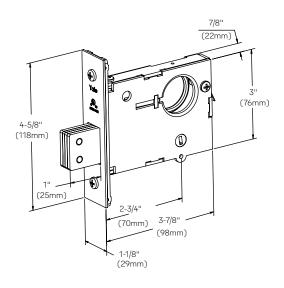


Technical Information

Description	350			
Application	Mortise installation for 1-3/4" (44mm) doors, unless otherwise specified. 3" thick doors maximum for thumbturn functions.			
Backset	2-3/4" (70mm) only.			
Door Prep	The 350 series mortise deadlocks conform to ANSI/BHMA Specifications A156.115 which cover hardware preparations for steel doors and steel frames and A156.115-W which cover hardware preparations for wood doors with wood or steel frames.			
Fire Listings	350 series deadlocks, when used in conjunction with the primary latching device, are UL - cUL listed for use on fire doors having a rating up to and including 3 hours. In addition, the 350 series are cUL listed for use on wood doors having a rating up to and including 90 minutes. Note: Any retrofit or other field modification to a fire rated opening can potentially impact the fire rating of the opening, and Yale Locks & Hardware makes no representations or warranties concerning what such impact may be in any specific situation. When retrofitting any portion of an existing fire rated opening, or specifying and installing a new fire-rated opening, please consult with a code specialist or local code official (Authority Having Jurisdiction) to ensure compliance with all applicable codes and ratings.			
Handing	Functions are non-handed and easily field reversible.			
Deadbolt	Laminated stacked steel with hardened pin, 1" (25mm) throw.			
Front	4-5/8" \times 1-1/8" (117mm \times 29mm) Brass, bronze or stainless steel. Adjustable to accommodate flat or beveled-edged doors (bevel adjustment 1/8" in 2" (3mm in 51mm).			
Case	Heavy wrought steel, zinc plated and dichromated.			
Finishes	605, 606, 611, 612, 613E, 618, 619, 625, 626, 629, 630, 693, BSP. See page 4 for more information.			
Strike	3-1/2" x 1-1/8", model number 30S provided standard. ANSI/BHMA A156.115 strike 4-7/8" x 1-1/4", model number 545N optional. Optional wrought box model number 31S available to order.			

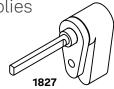






Thumbturn Assemblies

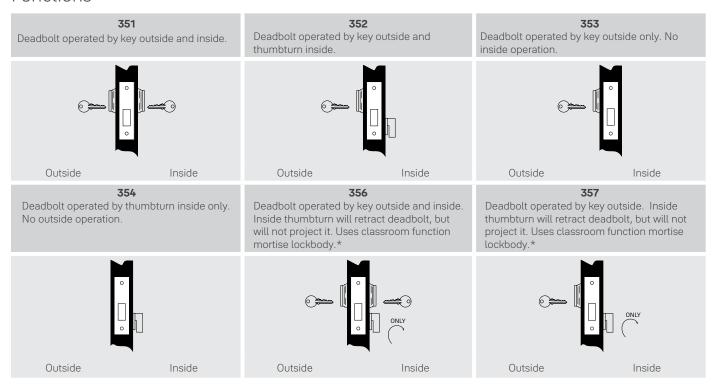
Used with all 350 series locks that have a thumbturn.



350 Series Mortise Deadlocks



Functions



^{*351, 352, 353} and 354 use lockbody p/n 50-0352-0001-999 356 and 357 use lockbody p/n 50-0357-0001-999

Cylinders

1-1/8", 6-pin fixed core mortise cylinder, model number 2153 x 2160 cam provided standard.

Model Number	Description	Length	Cam	Collar*
2153	6-pin fixed core	1-1/8"	2160	1767.250
2153	7-pin fixed core	1-1/4"	2160	1765.375
2196	6-pin LFIC complete	1-1/2"	2160	1765.656
2197	7-pin LFIC complete	1-11/16"	2160	1765.844
5153	6-pin security fixed core	1-1/8"	2160	1765.250
5153	7-pin security fixed core	1-1/4"	2160	1765.375
5196	6-pin security LFIC complete	1-1/2"	2160	1765.656
5197	7-pin security LFIC complete	1-11/16"	2160	1765.844
K100	6-or 7-pin Yale® KeyMark® fixed core	1-1/8"	KC1	1765.312
K820	6-pin Yale KeyMark LFIC complete	1-1/2"	KC1	1765.656
K820	7-pin Yale KeyMark LFIC complete	1-11/16"	KC1	1765.844
K620	6-pin Yale KeyMark SFIC complete	1-1/4"	KC1	1765.375
K620	7-pin Yale KeyMark SFIC complete	1-3/8"	KC1	1765.563
A620	6-pin Best® keyway SFIC complete	1-1/4"	KC1	1765.375
A620	7-pin Best® keyway SFIC complete	1-3/8"	KC1	1765.563

^{*1-3/4&}quot; thick doors. For other door thicknesses, contact Technical Support. Collar must be specified when cylinder ordered separately.

PD400 Series Padlocks



Features

Case: Chrome Plated Steel

Shackle: High strength molybdenum alloy steel. Rust resistant with a chrome finish. Optional brass

shackles available.

Shackle Diameter: 5/16" (8mm)

Shackle Locking: Two hardened steel balls at heel and toe of shackle.

Extended Shackles: Optional shackles with 2" and 3" vertical clearance are available to order.

Chains: Optional 9" chains available with clevis around shackle. To order with padlocks specify suffix:

• "S42A" = brass chain

• "S42S" = steel chain

See page 18 for chains ordered separately.

Keying: 6-pin only. Furnished standard with Yale 1801 type component cylinder; available KA, KD or

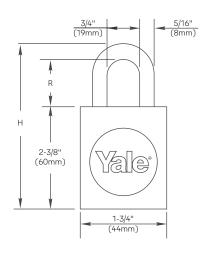
master keyed only (not available 0-bitted or unassembled). Not re-keyable.

Keys: Two nickel silver change keys supplied with each padlock.



Dimensions And Details





Model Numb	ers		Vertical Clearance	Overall Height		
Molybdenum Steel Shackle	Brass Shackle	Description	(R)	(H)	Pins	
PD416	PD416B	Fixed Core	1-1/16" (27mm)	3-3/4" (95mm)	6	
PD2416	PD2416B	Fixed Core	2" (51mm)	4-3/8" (111mm)	6	
PD3416	PD3416B	Fixed Core	3" (76mm)	5-3/8" (137mm)	6	

Note: All dimensions are in inches and are to the nearest 1/16" (2mm). Dimensions are nominal.

PD500 Series Padlocks



Available in fixed core, large format interchangeable core (LFIC), and small format interchangeable core (SFIC).

Features

Case: Solid Brass

Shackle: High strength molybdenum alloy steel. Rust resistant with a chrome finish. Optional brass shackles available.

Shackle Diameter: 3/8" (10mm) or 5/16" (8mm)

Shackle Locking: Two hardened steel balls at heel and toe of

shackle.

Extended Shackles: Optional shackles with 2" and 3" vertical clearance are available to order.

Chains: Optional 9" chains available with clevis around shackle or riveted to case. To order with padlocks specify suffix:

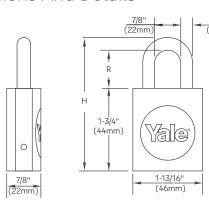
- for clevis around shackle
 - "S42A" = brass chain
 - "S42S" = steel chain
- for clevis riveted to case
 - "C42A" = brass chain
 - "C42S" = steel chain

See page 18 for chains ordered separately.

Keys: Two nickel silver change keys supplied with each padlock. Control key quantity must be specified for interchangeable core.



Dimensions And Details



Model N	umbers		Case	V .: 10	D : .	0 ""	
Molybdenum Steel Shackle	Brass Shackle	Description	Height (C)	Vertical Clearance (R)	Diameter (S)	Overall Height (H)	Pins
PD514	PD514B	LFIC	0.54411	1-1/16" (27mm)		3-3/4" (95mm)	6
PD2514	PD2514B	LFIC	2-5/16" (59mm)	2" (51mm)		4-3/8" (111mm)	6
PD3514	PD3514B	LFIC	(3711111)	3" (76mm)		5-3/8" (137mm)	6
PD515	PD515B	SFIC	0.1// !!	1-1/16" (27mm)		3-5/8" (91mm)	6 or 7
PD2515	PD2515B	SFIC	2-1/4" (57mm)	2" (51mm)	5/16" (8mm)	4-9/16" (115mm)	6 or 7
PD3515	PD3515B	SFIC	(3/11111)	3" (76mm)		5-5/8"(142mm)	6 or 7
PD516	PD516B	Fixed Core		1-1/16" (27mm)		3-3/4" (95mm)	6
PD2516	PD2516B	Fixed Core		2" (51mm)		4-3/8" (111mm)	6
PD3516	PD3516B	Fixed Core		3" (76mm)		5-3/8" (137mm)	6
PD524	PD524B	LFIC		1-1/16" (27mm)		3-3/4" (95mm)	6
PD2524	PD2524B	LFIC		2" (51mm)		4-3/8" (111mm)	6
PD3524	PD3524B	LFIC		3" (76mm)		5-3/8" (137mm)	6
PD534	PD534B	LFIC	0 5/1/11	1-1/16" (27mm)		3-3/4" (95mm)	7
PD2534	PD2534B	LFIC	2-5/16" (59mm)	2" (51mm)		4-3/8" (111mm)	7
PD3534	PD3534B	LFIC	(3711111)	3" (76mm)	3/8" (10mm)	5-3/8" (137mm)	7
PD525	PD525B	SFIC		1-1/16" (27mm)	3/6 (1011111)	3-3/4" (95mm)	6 or 7
PD2525	PD2525B	SFIC		2" (51mm)		4-3/8" (111mm)	6 or 7
PD3525	PD3525B	SFIC		3" (76mm)		5-3/8" (137mm)	6 or 7
PD526	PD526B	Fixed Core		1-1/16" (27mm)		3-3/4" (95mm)	6
PD2526	PD2526B	Fixed Core		2" (51mm)		4-3/8" (111mm)	6
PD3526	PD3526B	Fixed Core		3" (76mm)		5-3/8" (137mm)	6

Note: All dimensions are in inches and are to the nearest 1/16" (2mm). Dimensions are nominal.

PD500 Series Padlocks



Keying: Padlocks available 0-bitted, uncombinated, keyed alike keyed different or master keyed. Note: Yale KeyMark cylinders and cores are not available 0-bitted.

LFIC – Padlocks furnished standard less core. Available for Yale 6- or 7-pin large format interchangeable cores. Specify core and keying required.



Cores:

Model Number	Description
1210	6-pin Conventional
1220	7-pin Conventional
5210	6-pin Security
5220	7-pin Security
K800	6- or 7-pin Yale® KeyMark® (Specify number of pins required)

SFIC – Padlocks furnished standard less core. Available for 6- or 7-pin small format interchangeable core. Specify core and keying if required.



Cores:

Model Number	Description
K600	6- or 7-pin Yale® KeyMark® (Specify number of pins required)
A600	6- or 7-Pin Best* Keyway (Specify keyway and number of pins required)

Fixed Core – Available in 6-pin only. Furnished standard with Yale 1801 type component cylinder for easy re-keying in field. Security and Yale* KeyMark* cylinders available to order. Less cylinder also available, specify "x LC". Padlocks provided less cylinder are furnished with cylinder sleeve and adaptor.



Cylinders:

Model Number	Description
1801	Standard
5801	Security
K400	Yale® KeyMark®
2801	Schlage® C Keyway (0-bitted or keyed random only)

Cylinder and Sleeve			
4			
Unassembled	Assembled		

PD600 Series Padlocks



Features

Case: Solid brass

Shackle: High strength molybdenum alloy steel. Rust resistant with a chrome finish.

Shackle Diameter: 5/16" (8mm)

Shackle Locking: Two hardened steel balls at heel and toe of shackle.

Extended Shackles: Optional shackles with 2" and 3" vertical clearance are available to order.

Chains: Optional 9" chains available with clevis around shackle or riveted to case. To order with

padlocks specify suffix:

• for clevis around shackle

- "S42A" = brass chain
- "S42S" = steel chain
- · for clevis riveted to case
 - "C42A" = brass chain
 - "C42S" = steel chain

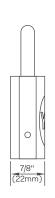
See page 18 for chains ordered separately.

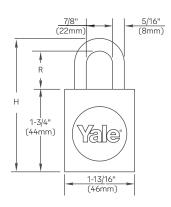
Keying: 6-pin only. Furnished standard with Yale 1801 type component cylinder; available KA, KD or master keyed (not available 0-bitted or unassembled). Not re-keyable.

Keys: Two nickel silver change keys supplied with each padlock.

Note: The PD616 padlocks are key retaining. This means that the key cannot be removed from the padlock while the shackle is in the "unlocked" position. The key can only be removed if the shackle is in the "locked" position.

Dimensions And Details





Model Numbers	Description	Vertical Clearance	Overall Height	
Molybdenum Steel Shackle		(R)	(H)	Pins
PD616	Fixed Core	1-3/16" (30mm)	3-1/4" (82mm)	6
PD2616	Fixed Core	1-1/2" (38mm)	3-9/16" (90mm)	6

Note: All dimensions are in inches and are to the nearest 1/16" (2mm). Dimensions are nominal.



Padlock Chains





525 shown.

Model No.	Material	Minimum Length	Shackle Diameter	Gauge Size
42A	Brass	9" (229mm)	9/32"-5/16" (7mm-8mm)	15
42S	Steel	9" (229mm)	9/32"-5/16" (7mm-8mm)	15

Chains are used with PD400, PD500 and PD600 series padlocks. All chains are double-link type.

42A and 42S chains riveted to case. Specify suffix "C42A" or "C42S".



42A and 42S chains with clevis. Specify suffix "S42A" or "S42S".

Security Latchlock 80







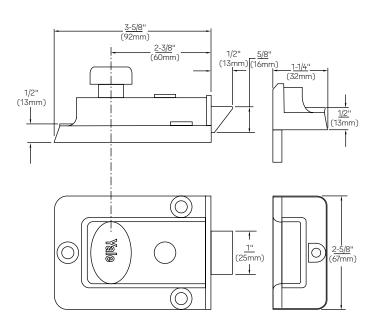
Operation

Outside: Furnished standard with 5-pin rim cylinder 1109E.

Inside: Bolt can be deadlocked or held back by slide button, rendering the lock inoperable by key or knob.

Model Numbers		
80	Boxed	
V80	Visual Pack	

Dimensions And Details




Technical Information

Description	80
Backset	2-3/8" (60mm)
Material	Zinc Alloy
Springbolt Length	1/2" (13mm)
Reversible Latchbolt	Yes, order #8RB Strike
Cylinder	1109E - Brass 5-pin with anti-pick mushroom drivers
Case Finishes	Enameled Brasslux only
Cylinder Finish	Brass
2 Keys	RB8
Door Thickness	1-3/8" to 2-1/4" (35mm-57mm)

Security Latchlock 88





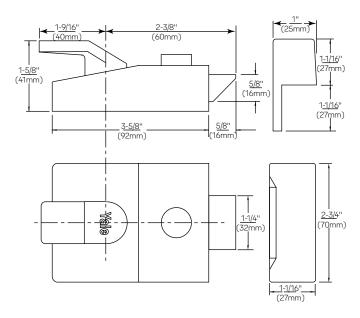


Operation

Outside: Furnished standard with 5-pin rim cylinder 1109E. **Inside:** Bolt can be deadlocked or held back by slide button, rendering the lock inoperable by key or handle.

Model Numbers		
88	Boxed	

Dimensions And Details



Technical Information

Description	88
Backset	2-3/8" (60mm)
Material	Zinc Alloy
Springbolt Length	5/8" (16mm)
Reversible Latchbolt	Yes, order #8RB Strike
Cylinder	1109E - Brass 5-pin with anti-pick mushroom drivers
Case Finishes	Dark Metallic Grey only
Cylinder Finish	Brass
2 Keys	RB8
Door Thickness	1-3/8" to 2-1/4" (35mm-57mm)

Heavy-Duty Latchbolt 112







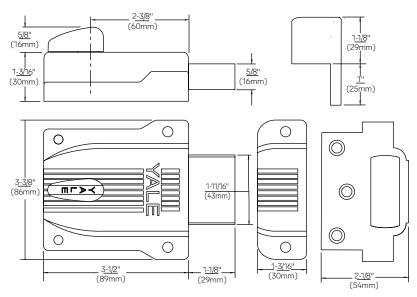
Operation

Outside: Furnished standard with 5-pin rim cylinder 1109E.

Inside: 180° turn of the thumbturn throws or retracts deadbolt. Also available with flat strike, model no. 112F (for outswinging doors).

Model Numbers		
112	Boxed	
112F	Flat Strike, Boxed	

Dimensions And Details




Technical Information

Description	112
Backset	2-3/8" (60mm)
Material	Zinc Alloy
Springbolt Length	1-1/8" (29mm)
Cylinder	1109E Brass 5-pin with anti-pick mushroom drivers
Case Finishes	Sprayed Brass only
Cylinder Finish	Brass
2 Keys	RB8
Door Thickness	1-3/8" to 2-1/4" (35mm-57mm)

Heavy-Duty Deadbolt 112-1/4







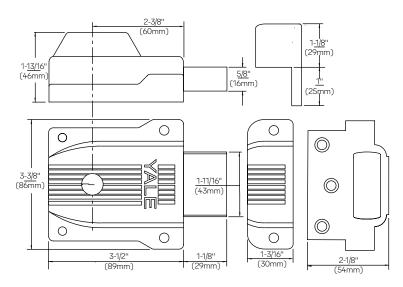
Operation

Outside: Furnished standard with 5-pin rim cylinder 1109E.

Inside: Turning the key throws or retracts the deadbolt. Also available with flat strike, model no. 112-1/4F (for outswinging doors).

Model Numbers		
112-1/4	Boxed	
112-1/4F	Flat Strike, Boxed	

Dimensions And Details



Technical Information

Description	112-1/4
Backset	2-3/8" (60mm)
Material	Zinc alloy
Deadbolt Length	1-1/8" (29mm)
Cylinder (Outside)	1109E Brass 5-pin with anti-pick mushroom drivers
Cylinder (Inside)	Fixed 3-pin Brass cylinder. No alternatives.
Case Finishes	Sprayed Brass only
Cylinder Finish	Brass
2 Keys	RB8
Door Thickness	1-3/8" to 2-1/4" (35mm-57mm)

Jimmy-Proof Deadlock 197







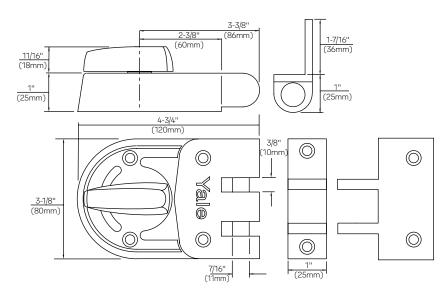
Operation

Outside: Furnished standard with 5-pin rim cylinder 1109E.

Inside: 90° turn of the thumbturn locks or unlocks deadbolt. Also available with flat strike, model no. 197F (for outswinging doors).

Model Numbers		
197 Boxed		
V197	Visual Pack	
197F	Flat Strike, Boxed	

Dimensions And Details



Technical Information

Description	197
Backset	2-3/8" (60mm)
Material	Zinc Alloy
Deadbolt Length	N/A
Reversible Latchbolt	N/A
Cylinder	1109E - Brass 5-pin with anti-pick mushroom drivers
Case Finishes	Sprayed Brass only
Cylinder Finish	Brass
2 Keys	RB8
Door Thickness	1-3/8" to 2-1/4" (35mm-57mm)

Jimmy-Proof Deadlock 197-1/4







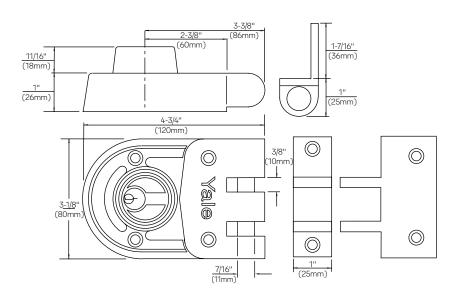
Operation

Outside: Furnished standard with 5-pin rim cylinder 1109E.

Inside: Key locks or unlocks deadbolt. Also available with flat strike, model no. 197-1/4F (for outswinging doors).

Model Numbers	
197-1/4	Boxed
V197-1/4	Visual Pack
197-1/4F	Flat Strike, Boxed

Dimensions And Details



Technical Information

Description	197-1/4
Backset	2-3/8" (60mm)
Material	Zinc Alloy
Deadbolt Length	N/A
Reversible Latchbolt	N/A
Cylinder (Outside)	1109E Brass 5-pin with anti-pick mushroom drivers
Cylinder (Inside)	Fixed 3-pin Brass cylinder. No alternatives.
Case Finishes	Sprayed Bronze only
Cylinder Finish	Brass
2 Keys	RB8
Door Thickness	1-3/8" to 2-1/4" (35mm-57mm)

Auxiliary Rim Lock Components

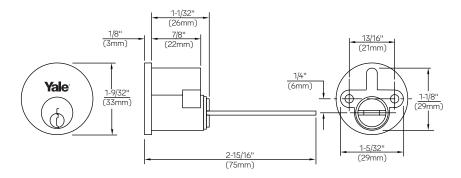


Cylinders

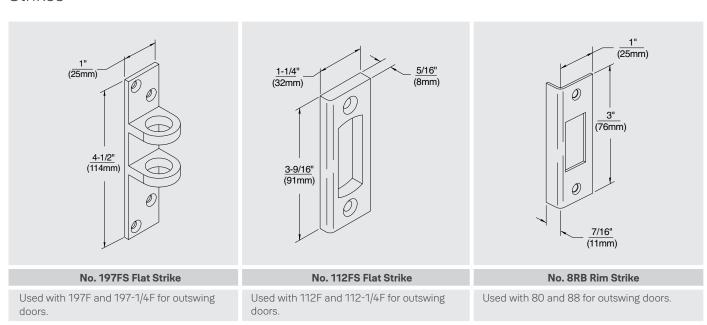
Yale® auxiliary rim locks 80, 88, 112, 112-1/4, 197, and 197-1/4 are shipped standard with an 1109E brass, 5-pin, E1R (PARA) section rim cylinder. The 1109E is not available as a replacement cylinder.

Note: 1109E depths and spacings are not compatible with other cylinders available from Yale Locks & Hardware.

For alternative rim cylinders, refer to Yale* KeyMark* and/or Yale Cylinder and Keys catalog sections.



Strikes



Cabinet Locks



511s



Note: 3/4" available 4-pin only. 1" available 5-pin only.

Application: Pin tumbler lock for 3/4"(19mm), 1" (25mm), 1-1/8" (29mm) or 1-3/8" (35mm) wood or metal wardrobe doors.

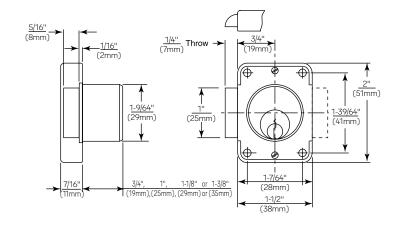
Operation: Key retracts latchbolt.

Material: All brass.

Finishes: Nose and scalp 605 standard; 606, 625 and 626 to order.

Keying: 4-, 5-, or 6-pin tumblers, two keys. Can be Master Keyed and Grand Master Keyed.

Handed: Specify RH or LH. Right hand shown.



C970



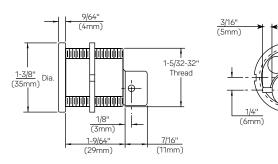
Operation: Key rotates plug 360°. Key removable in vertical position only. Cam stop pin packed with each cylinder for restricted cam rotation when desired.

Finishes: Available in all finishes as per page 4.

1-1/2" (38mm)

Material: Brass cylinder and cam.

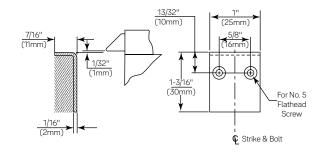
Keys: 5- or 6-pin.





511S Angle Strike

May be specified with surface type Spring Bolt Lock 511S.



Special Purpose Lock C1810

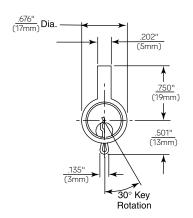


C1810 Letter Box Lock

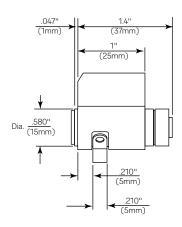


Finishes: 606 and 626.

Keying: Standard 5- or 6-pin, all cylinders drilled for 6-pin. Can be keyed into 7-pin system, first six pins active, or with special long cylinder with 7 active pins



Available: KD standard. KA or MK (for special purposes) by order. Cannot be Construction Master Keyed. Two keys. **Cam:** Part No. 30-0501-2001-999 **Screws:** Part No. 81-0021-1102-999



C900 Series Electrical Switch Cylinders





Operation: Key rotates plug 360°. Key removable in one, two, or three positions.

Material: Brass and bronze. Brass

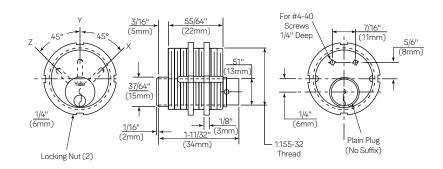
attaching nuts.

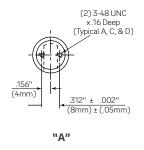
Finishes: 606, 626.

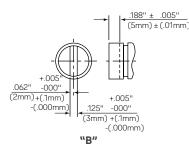
Keying: 5-pin tumblers; two

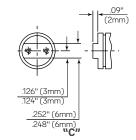
No. 11 keys. **Cylinder Nut:**

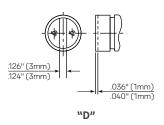
Part No. 60-7000-2421-000











One-Position Key Removable

Model No.	Key Rem. Pos.	Plug Config.	Old Model No.
C910	Υ	Plain	C950
C910A	Υ	А	C950A
C910B	Υ	В	C950B
C910C	Υ	С	C954A
C910D	Υ	D	C950A
C911	Z	Plain	C951
C911A	Z	А	C951B
C911B	Z	В	C951D
C911C	Z	С	
C911D	Z	D	

Two-Position Key Removable

Model No.	Key Rem. Pos.	Plug Config.	Old Model No.
C920	X-Y	Plain	C960
C920A	X-Y	Α	C960A
C920B	X-Y	В	C960B
C920C	X-Y	С	C952A
C920D	X-Y	D	
C921	Y-Z	Plain	
C921A	Y-Z	Α	C951A
C921B	Y-Z	В	C951C
C921C	Y-Z	С	C953A
C921D	Y-Z	D	
C922	X-Z	Plain	C972
C922A	X-Z	А	
C922B	X-Z	В	
C922C	X-Z	С	
C922D	X-Z	D	

Three-Position Key Removable

Model No.	Key Rem. Pos.	Plug Config.	Old Model No.
C930	X-Y-Z	Plain	C971
C930A	X-Y-Z	А	C971A
C930B	X-Y-Z	В	C971B
C930C	X-Y-Z	С	
C930D	X-Y-Z	D	

When Ordering

Specify keyway and bitting No. (C910 and C911 models can be master keyed). Specify finish. (Standard finishes 606 and 626.)

YSSL10 Auxiliary Latch





The YSSL10 is a spring loaded latchbolt which is operated by a thumbturn on the inside of the door. The outside does not offer operation. This latch is only recommended for areas with alternate exits

The YSSL10, when combined with ASSA ABLOY Group brands CECO and CURRIES' Security SideLite doors, offers an effective solution for privacy or lockdown situations.

Applications

- Security SideLite doors offered by CECO and CURRIES
- Dutch doors
- · Communicating doors
- Shallow closets

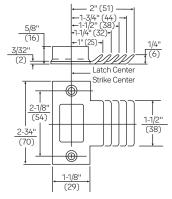
Technical Information

Description	YSSL10
ADA	ADA compliant thumbturn.
Fire Listings	UL - cUL fire rated up to 3 hours.
Backset	2-3/4" (70mm) only.
Latchbolt	1/2" (13mm) brass throw.
Door Thickness	1-3/4" (44mm) only.
Front	2-1/4" x 1" (57mm x 25mm) flat front.
Handing	Functions are non-handed and easily field reversible.
Finishes	605, 606, 612, 625, 626
Strike	1-1/4" (32mm) curved lip standard (model number 371).
Warranty	1 year mechanical

Strike

Model No. 371 T-Strike

1-1/4" curved lip supplied standard. 1", 1-1/2", 1-3/4", and 2" curved lip lengths available by special order. Wrought strike box supplied.





Trusted every day

Phone

1-855-557-5078

Customer Service Email

customerservice.yale@assaabloy.com

Technical Product Support Email

techsupport.yale@assaabloy.com

Order Entry Email

orders.yaleus@assaabloy.com

Fax

1-800-338-0965

Website

www.yalecommercial.com

Contact Us

U.S.A.

Yale Locks & Hardware

Address: 225 Episcopal Road Berlin, CT 06037-4004 Tel: 1-800-438-1951 Fax: 1-800-338-0965 yalecommercial.com

Canada:

ASSA ABLOY Door Security Solutions Canada

Address: 160 Four Valley Drive Vaughan, Ontario L4K 4T9 Tel: 1-800-461-3007 Fax: 1-800-461-8989 assaabloydss.ca

International:

ASSA ABLOY Americas International

Tel: 1-905-821-7775 Fax: 1-905-821-1429 assaabloyai.com

MicroShield[®]

ASSA ABLOY Group companies offer MicroShield®, an anti-microbial coating for door hardware. MicroShield uses proven silver ion-based technology from Agion®, a leading provider of antimicrobial solutions, to stem the spread of bacteria and other microbes.

MicroShield® is a registered trademark of ASSA ABLOY Access and Egress Hardware Group, Inc.



The Agion antimicrobial is not intended as a substitute for good hygiene. Coated products must still be cleaned to ensure the surfaces will be free of destructive microbes. ASSA ABLOY makes no representations or warranties, express or implied, as to the efficacy of the Agion antimicrobial. A copy of the Agion warranty is available upon request. Agion is a registered trademark of Agion Technologies, Inc., Wakefield, MA, USA.

THE YALE BRAND, with its unparalleled global reach and range of products, reassures more people in more countries than any other consumer locking solution.

THE ASSA ABLOY GROUP is the world 's leading manufacturer and supplier of locking solutions, dedicated to satisfying end-user needs for security, safety and convenience.

Yale Commercial is a business associated with ASSA ABLOY Access and Egress Hardware Group, Inc., an ASSA ABLOY Group company. Copyright © 2002-2022, ASSA ABLOY Access and Egress Hardware Group, Inc. All rights reserved. Reproduction in whole or in part without the express written permission of ASSA ABLOY Access and Egress Hardware Group, Inc. is prohibited. Patent pending and/or patent www.assaabloydss.com/patents.

Part of ASSA ABLOY 42117-10/22